MARKET SURVEILLANCE ADMINISTRATOR

Daily Snapshot

Thursday, May 29, 2008

Pool Price and Demand

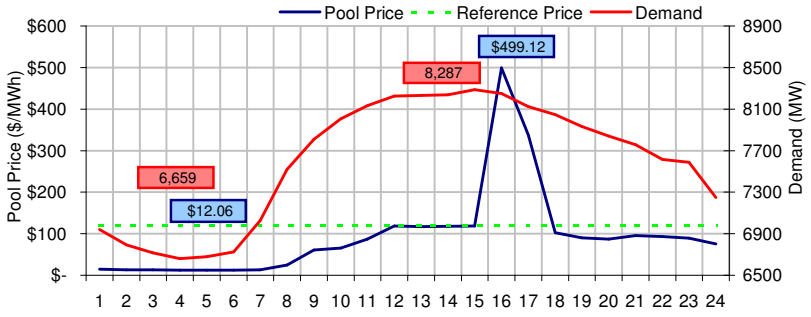

Available Capability

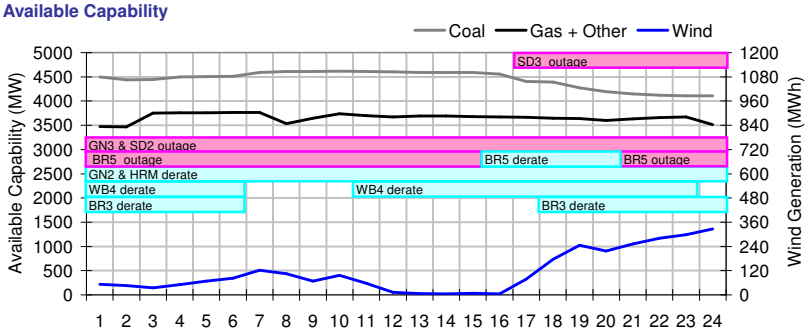

Dispatched TMR and DDS

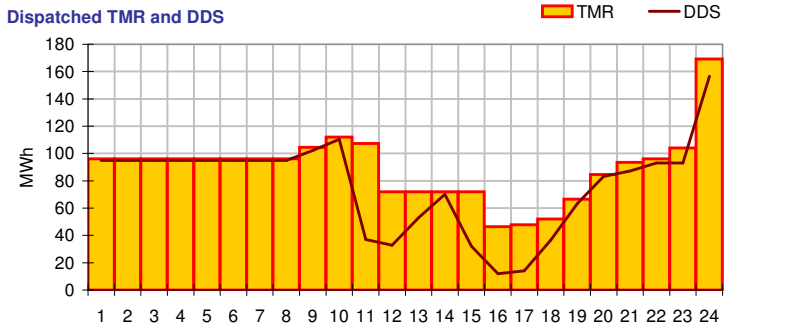

BC Intertie

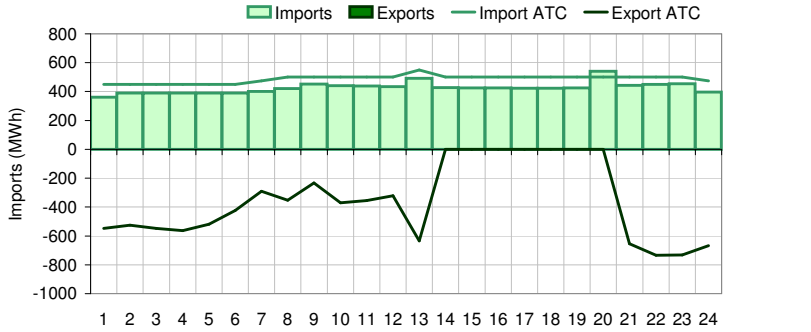

SK Intertie

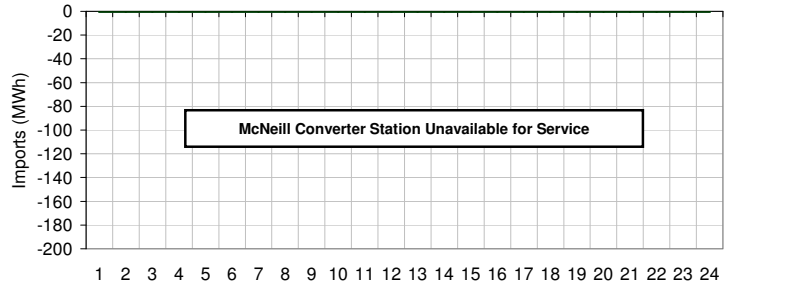

	Today	This day last week	30 day rolling average	Year to date
Pool Price ($/MWh)				
average	$ 94.68	$ 93.18	$ 92.38	$ 91.86
on peak	$131.62	$ 97.72	$118.33	$113.42
off peak	$ 20.78	$ 84.11	$ 50.44	$ 59.04
Gas price				
AECO-C ($)	$ 9.43	$ 9.58	$ 9.50	$ 8.21
Heat rate ($/GJ)	10.04	9.73	9.73	11.19
Demand (MWh)				
average	7600	7717	7506	8039
on peak	7975	8070	7872	8348
off peak	6848	7010	6964	7423
Coal				
average AC/MC (%)	73.98%	78.72%	79.91%	86.35%
maximum AC/MC (%)	76.88%	81.23%	82.56%	
minimum AC/MC (%)	68.39%	75.74%	76.64%	
Gas + Other				
average AC/MC (%)	75.20%	72.88%	73.52%	60.64%
maximum AC/MC (%)	77.35%	74.80%	76.03%	
minimum AC/MC (%)	71.33%	67.82%	68.55%	
Wind Generation (MWh)				
average	112	164		
minimum	5	71		
maximum	327	243		
Transmission Must Run (MWh)				
average	89	96		
minimum	46	67		
maximum	169	112		
Dispatch Down Service (MWh)				
average	77	89		
minimum	12	50		
maximum	157	110		
Intertie				
Mid-C On-Peak	$ 18.58	$ 56.80	$ 69.77	$ 75.12
Mid-C Off-Peak	$ (0.45)	$ 16.35	$ 46.16	$ 64.89
Minn Hub On-Peak	$ 48.42	$ 50.91	$ 54.03	$ 67.72
Minn Hub Off-Peak	$ 12.91	$ 16.89	$ 18.36	$ 33.95
Exchange rate (US:CDN)	0.99327	0.98854		
BC Import % of ATC	87.48%	71.42%	50.82%	31.81%
SK Import % of ATC	0.00%	46.54%	51.65%	50.64%
BC Export % of ATC	0.00%	0.00%	8.59%	22.53%
SK Export % of ATC	0.00%	25.28%	2.59%	18.46%

Summary of Average Pool Price and Gas price

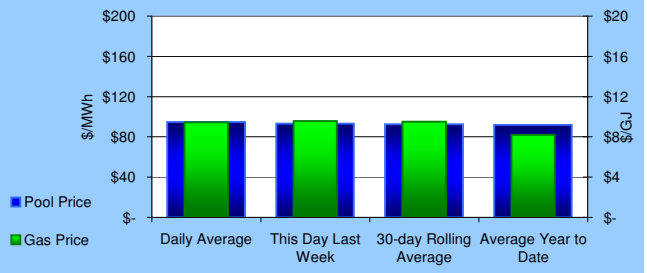

MARKET SURVEILLANCE ADMINISTRATOR

Alberta's Market Surveillance Administrator (MSA) is in place to monitor Alberta's electricity and retail natural gas markets for fairness and balance in the public interest. The Market Surviellance Administrator keeps a close watch on the overall performance of Alberta's electricity and retail natural gas markets ensuring that they continue to operate in a fair, efficient and openly competitive manner.

In our efforts to keep you regularly informed on key market indicators in Alberta's evolving electricity market, we prepare and publish a Daily Snapshot each business day. The Daily Snapshot complements our other regular publications, the weekly Market Monitor and Quarterly Reports.