MARKET SURVEILLANCE ADMINISTRATOR

Daily Snapshot

Friday, September 05, 2008

Pool Price and Demand

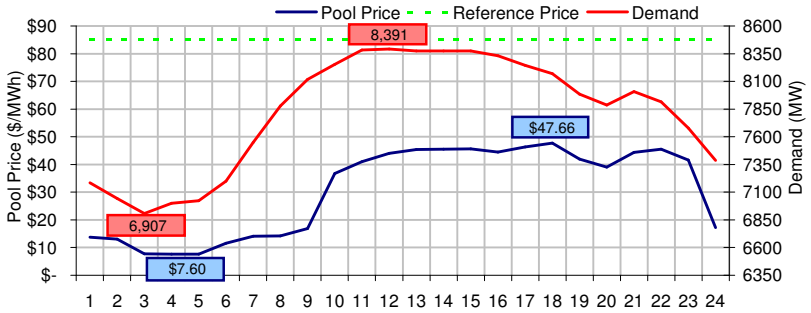

Available Capability

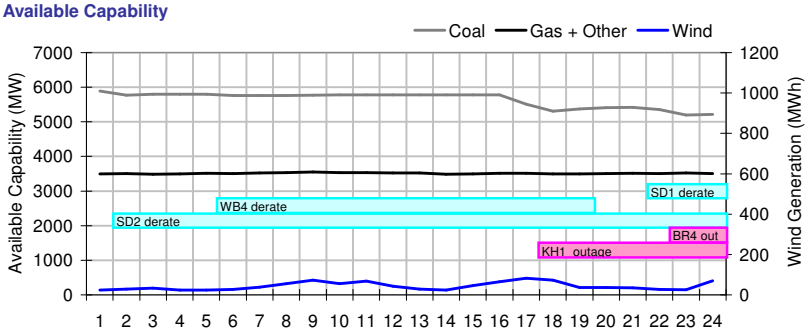

Dispatched TMR and DDS

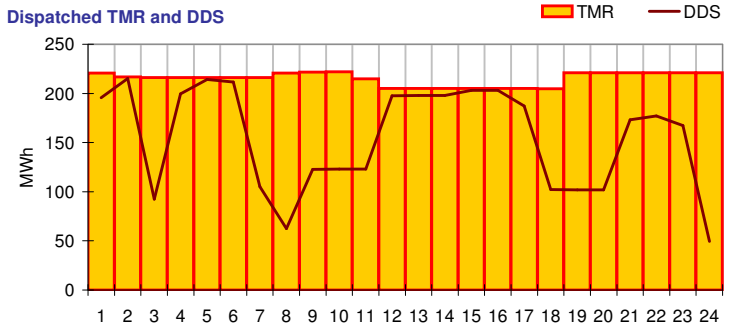

BC Intertie

SK Intertie

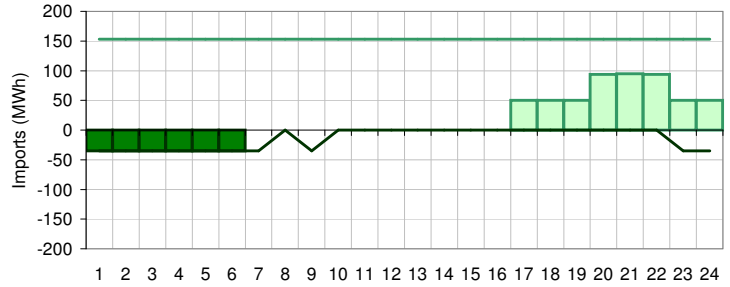

	Today	This day last week	30 day rolling average	Year to date
Pool Price ($/MWh)				
average	$ 30.54	$ 66.36	$ 77.13	$ 87.51
on peak	$ 40.02	$ 84.96	$ 113.25	$ 113.29
off peak	$ 11.57	$ 29.17	$ 35.10	$ 48.45
Gas price				
AECO-C ($/GJ)	$ 6.18	$ 6.25	$ 6.78	$ 8.43
Heat rate (GJ/MWh)	4.94	10.61	11.38	10.38
Demand (MWh)				
average	7819	7993	7970	7949
on peak	8148	8341	8365	8326
off peak	7162	7295	7354	7389
Coal				
average AC/MC (%)	93.9%	78.5%	85.5%	84.9%
maximum AC/MC (%)	98.1%	81.9%	88.7%	
minimum AC/MC (%)	86.5%	76.0%	81.9%	
Gas + Other				
average AC/MC (%)	72.2%	73.4%	75.0%	74.2%
maximum AC/MC (%)	72.9%	76.3%	77.6%	
minimum AC/MC (%)	71.7%	68.6%	71.0%	
Wind Generation (MWh)				
average	43	284		
minimum	23	119		
maximum	82	411		
Transmission Must Run (MWh)				
average	215	86		
minimum	205	55		
maximum	222	97		
Dispatch Down Service (MWh)				
average	155	114		
minimum	49	0		
maximum	215	144		
Intertie				
Mid-C On-Peak	$ 63.80	$ 66.49	$ 69.41	$ 69.37
Mid-C Off-Peak	$ 48.32	$ 52.89	$ 56.35	$ 53.11
Minn Hub On-Peak	$ 36.63	$ 66.62	$ 61.23	$ 68.05
Minn Hub Off-Peak	$ 5.57	$ 14.60	$ 14.10	$ 26.63
Exchange rate (US:CDN)	1.06175	1.04709		
BC Import % of ATC	0.0%	21.8%	16.6%	35.7%
SK Import % of ATC	14.5%	60.6%	59.9%	54.6%
BC Export % of ATC	0.0%	13.7%	38.0%	21.1%
SK Export % of ATC	60.0%	0.0%	3.8%	14.2%

Summary of Average Pool Price and Gas price

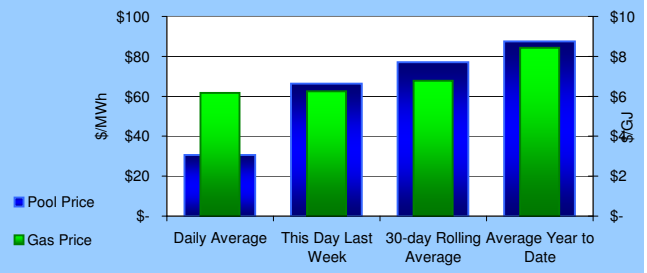

MARKET SURVEILLANCE ADMINISTRATOR

Alberta's Market Surveillance Administrator (MSA) is in place to monitor Alberta's electricity and retail natural gas markets for fairness and balance in the public interest. The Market Surviellance Administrator keeps a close watch on the overall performance of Alberta's electricity and retail natural gas markets ensuring that they continue to operate in a fair, efficient and openly competitive manner.

In our efforts to keep you regularly informed on key market indicators in Alberta's evolving electricity market, we prepare and publish a Daily Snapshot each business day. The Daily Snapshot complements our other regular publications, the weekly Market Monitor and Quarterly Reports.

Any questions regarding the material in this publication should be directed to MSA staff. Our contact information is available on the MSA website: www.albertamsa.ca