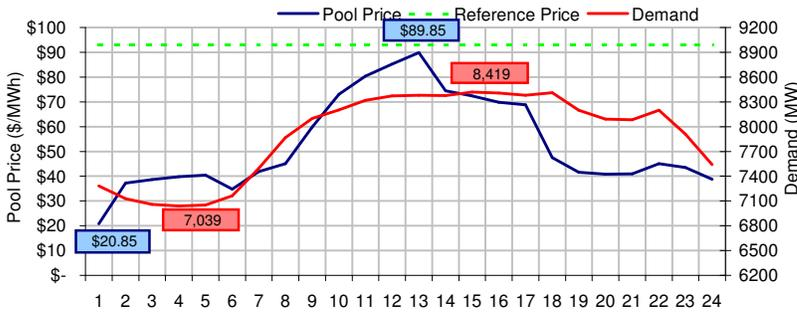
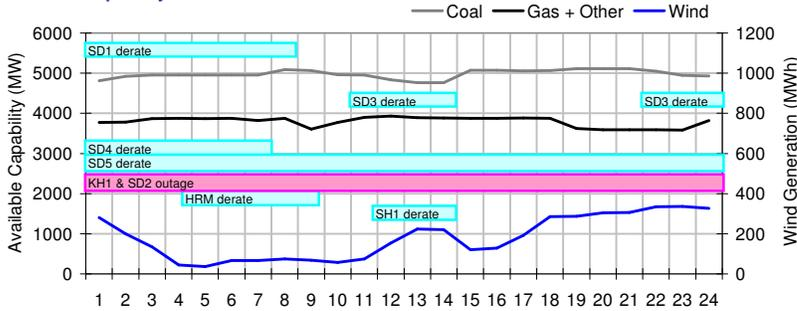


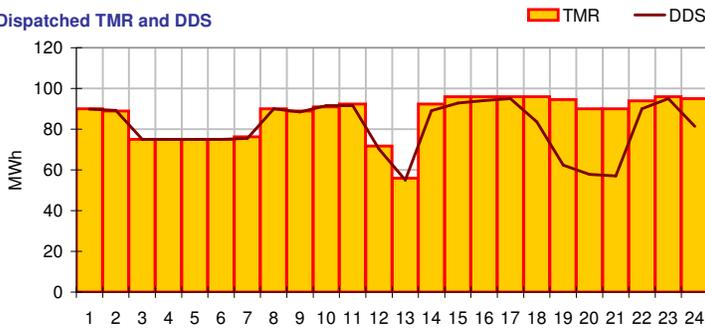
### Pool Price and Demand



### Available Capacity



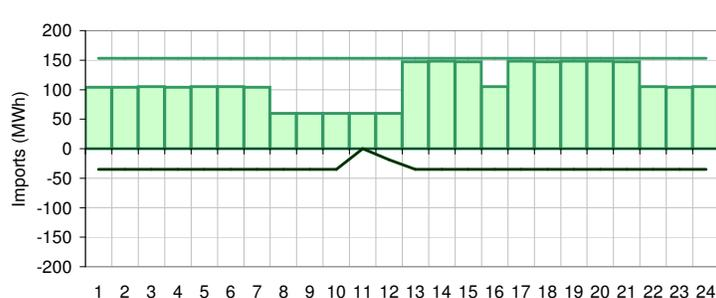
### Dispatched TMR and DDS



### BC Intertie



### SK Intertie



### Pool Price (\$/MWh)

	Today	This day last week	30 day rolling average	Year to date
average	\$ 52.95	\$ 46.75	\$ 84.36	\$ 88.09
on peak	\$ 61.15	\$ 58.32	\$ 114.35	\$ 113.83
off peak	\$ 36.55	\$ 23.63	\$ 40.59	\$ 49.15

### Gas price

	Today	This day last week	30 day rolling average	Year to date
AECO-C (\$/GJ)	\$ 6.97	\$ 7.04	\$ 7.14	\$ 8.51
Heat rate (GJ/MWh)	7.59	6.64	11.81	10.35

### Demand (MWh)

	Today	This day last week	30 day rolling average	Year to date
average	7895	8364	8021	7957
on peak	8232	8793	8437	8330
off peak	7220	7505	7387	7392

### Coal

	Today	This day last week	30 day rolling average	Year to date
average AC/MC (%)	82.9%	91.0%	85.6%	85.0%
maximum AC/MC (%)	85.2%	91.8%	88.0%	
minimum AC/MC (%)	79.3%	90.3%	82.6%	

### Gas + Other

	Today	This day last week	30 day rolling average	Year to date
average AC/MC (%)	78.0%	72.7%	76.4%	74.3%
maximum AC/MC (%)	80.8%	75.6%	78.8%	
minimum AC/MC (%)	73.7%	69.1%	72.7%	

### Wind Generation (MWh)

	Today	This day last week	30 day rolling average	Year to date
average	180	258		
minimum	37	174		
maximum	337	379		

### Transmission Must Run (MWh)

	Today	This day last week	30 day rolling average	Year to date
average	87	93		
minimum	56	76		
maximum	96	102		

### Dispatch Down Service (MWh)

	Today	This day last week	30 day rolling average	Year to date
average	81	87		
minimum	55	68		
maximum	95	98		

### Intertie

	Today	This day last week	30 day rolling average	Year to date
Mid-C On-Peak	\$ 71.81	\$ 74.21	\$ 72.71	\$ 69.64
Mid-C Off-Peak	\$ 56.74	\$ 60.40	\$ 60.55	\$ 53.28
Minn Hub On-Peak	\$ 57.43	\$ 79.19	\$ 71.23	\$ 68.47
Minn Hub Off-Peak	\$ 13.64	\$ 17.04	\$ 17.85	\$ 27.28
Exchange rate (US:CDN)	1.04890	1.05966		

### BC Import % of ATC

	Today	This day last week	30 day rolling average	Year to date
BC Import % of ATC	3.6%	21.7%	20.4%	37.0%
SK Import % of ATC	71.6%	84.9%	66.0%	55.0%
BC Export % of ATC	0.0%	0.0%	39.5%	21.0%
SK Export % of ATC	0.0%	0.0%	2.3%	14.1%

### Summary of Average Pool Price and Gas price

