MARKET SURVEILLANCE ADMINISTRATOR

Daily Snapshot

Friday, February 22, 2008

Pool Price and Demand

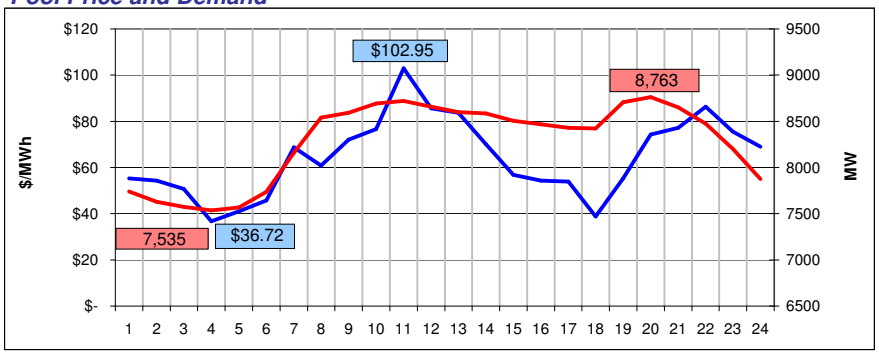

Available Capability

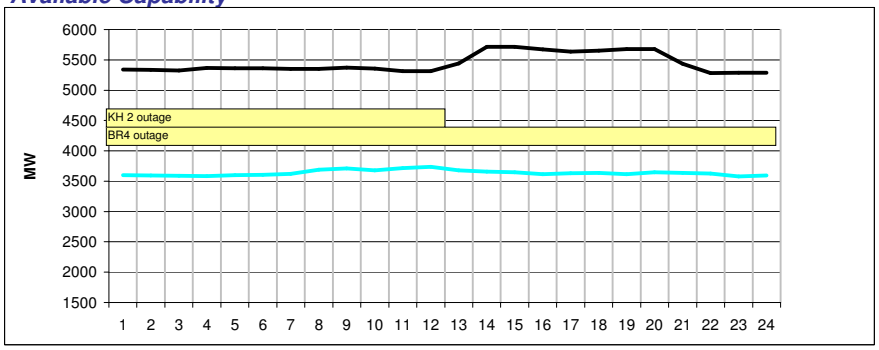

Tie-Line Activity

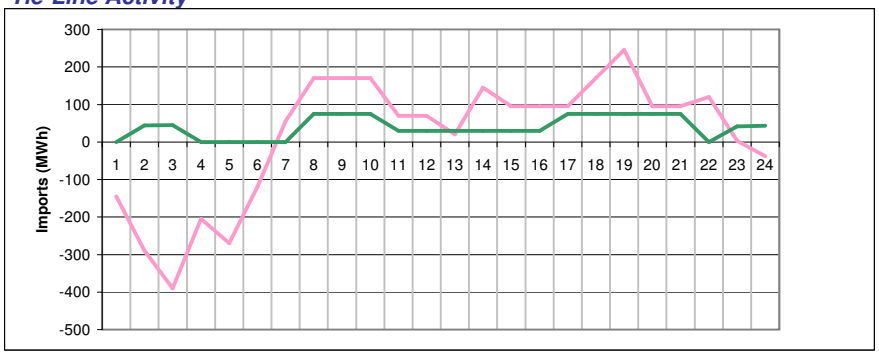

Legend

- Pool Price
- Max/Min Pool Price
- Demand
- Max/Min Demand
- Coal Unit Availability
- Coal Unit Outage
- Coal Unit Derate
- Gas + Hydro Unit Availability
- BC
- Saskatchewan

Note: *Availability is calculated based on capacity offered into the market. Only coal unit outages and derates are shown.*

Summary of Average Pool Prices and Gas Prices

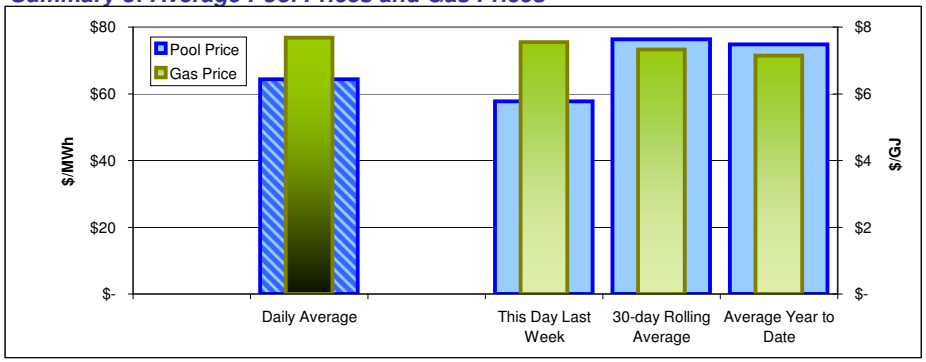

	Daily Average	This Day Last Week	30-day Rolling Average	Average Year to Date	
Pool Price	$ 64.40	$ 57.72	$ 76.33	$ 74.78	($/MWh)
Gas Price	$ 7.68	$ 7.55	$ 7.33	$ 7.14	($/GJ)
Heat Rate	8.38	7.64	10.41	10.47	(GJ/MWh)
Demand	8284	8242	8457	8445	(MW)

Other Markets *(prices in $CDN)*

	On-Peak	Off-Peak
Mid-C	$ 68.82	$ 63.60
Minn Hub	$ 88.05	$ 47.06
Pool Price	$ 70.27	$ 52.66

Mid-C and Minn Hub prices are converted at an exchange rate of: 1.01207

Alberta's **Market Surveillance Administrator** is in place to monitor the fair, efficient and openly competitive operation of all electricity markets within the province. The **Daily Snapshot** is a daily publication by the MSA intended to educate industry participants and the public on market activities for the previous day.
Any questions regarding the material in this publication should be directed to MSA staff.
Our contact information is available on the MSA website: **www.albertamsa.ca**

MARKET SURVEILLANCE ADMINISTRATOR