MARKET SURVEILLANCE ADMINISTRATOR

Daily Snapshot

Wednesday, November 12, 2008

Pool Price and Demand

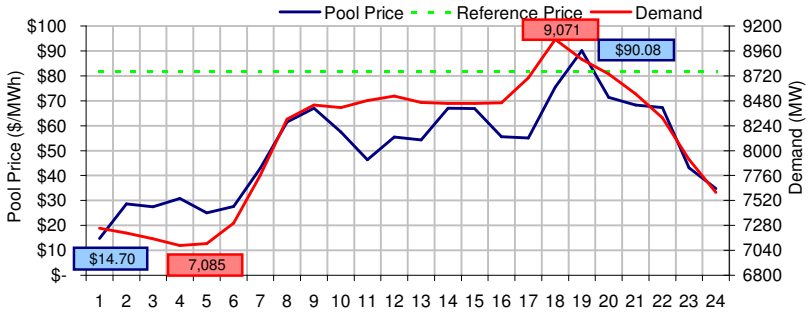

Available Capability

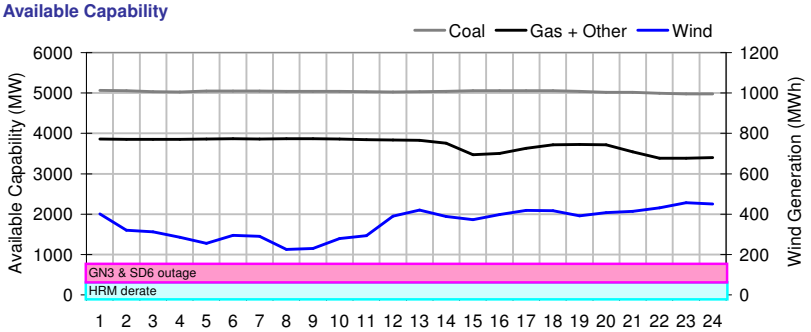

Dispatched TMR and DDS

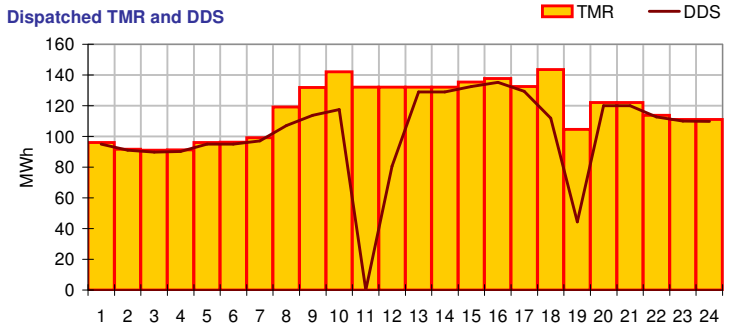

BC Intertie

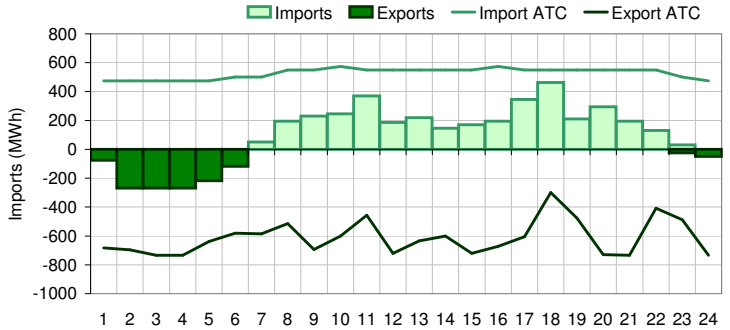

SK Intertie

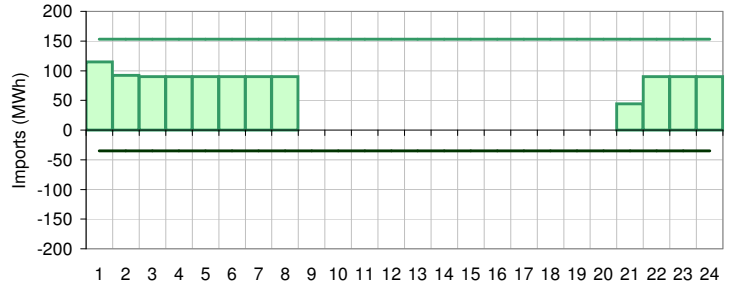

	Today	This day last week	30 day rolling average	Year to date
Pool Price ($/MWh)				
average	$ 51.42	$ 53.86	$ 112.20	$ 91.63
on peak	$ 62.64	$ 66.84	$ 146.15	$ 121.20
off peak	$ 28.98	$ 27.90	$ 54.82	$ 47.54
Gas price				
AECO-C ($/GJ)	$ 6.40	$ 6.10	$ 6.38	$ 7.93
Heat rate (GJ/MWh)	8.04	8.83	17.60	11.55
Demand (MWh)				
average	8109	8121	7859	7903
on peak	8510	8526	8239	8304
off peak	7308	7313	7270	7366
Coal				
average AC/MC (%)	83.8%	81.7%	78.5%	84.1%
maximum AC/MC (%)	84.2%	84.3%	81.6%	
minimum AC/MC (%)	82.8%	76.1%	74.3%	
Gas + Other				
average AC/MC (%)	76.5%	78.0%	69.5%	70.0%
maximum AC/MC (%)	79.5%	80.6%	72.2%	
minimum AC/MC (%)	69.6%	72.1%	65.3%	
Wind Generation (MWh)				
average	356	117		
minimum	225	0		
maximum	457	258		
Transmission Must Run (MWh)				
average	117	111		
minimum	91	74		
maximum	144	131		
Dispatch Down Service (MWh)				
average	102	74		
minimum	0	7		
maximum	135	129		
Intertie				
Mid-C On-Peak	$ 57.32	$ 62.97	$ 51.45	$ 66.28
Mid-C Off-Peak	$ 50.37	$ 52.90	$ 43.80	$ 51.56
Minn Hub On-Peak	$ 59.86	$ 47.59	$ 45.07	$ 63.15
Minn Hub Off-Peak	$ 27.24	$ 14.67	$ 17.49	$ 24.17
Exchange rate (US:CDN)	1.19719	1.17532		
BC Import % of ATC	29.0%	52.3%	56.5%	37.2%
SK Import % of ATC	28.9%	54.5%	65.3%	52.6%
BC Export % of ATC	0.0%	6.0%	7.1%	19.2%
SK Export % of ATC	0.0%	0.0%	0.6%	14.1%

Summary of Average Pool Price and Gas price

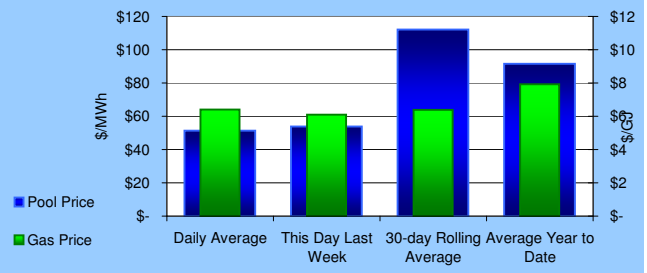

MARKET SURVEILLANCE ADMINISTRATOR

Alberta's Market Surveillance Administrator (MSA) is in place to monitor Alberta's electricity and retail natural gas markets for fairness and balance in the public interest. The Market Surviellance Administrator keeps a close watch on the overall performance of Alberta's electricity and retail natural gas markets ensuring that they continue to operate in a fair, efficient and openly competitive manner.

In our efforts to keep you regularly informed on key market indicators in Alberta's evolving electricity market, we prepare and publish a Daily Snapshot each business day. The Daily Snapshot complements our other regular publications, the weekly Market Monitor and Quarterly Reports.

Any questions regarding the material in this publication should be directed to MSA staff. Our contact information is available on the MSA website: www.albertamsa.ca