MARKET SURVEILLANCE ADMINISTRATOR

Daily Snapshot

Saturday, January 02, 2010

Pool Price and Demand

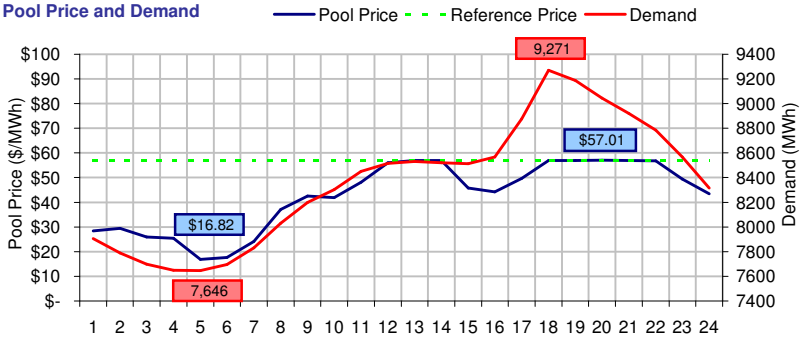

Available Capability

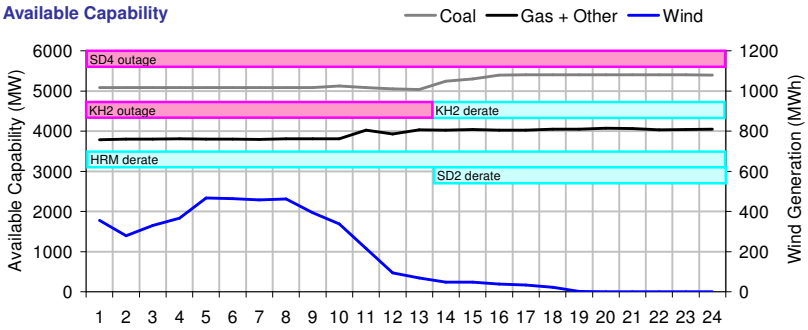

Dispatched TMR and DDS

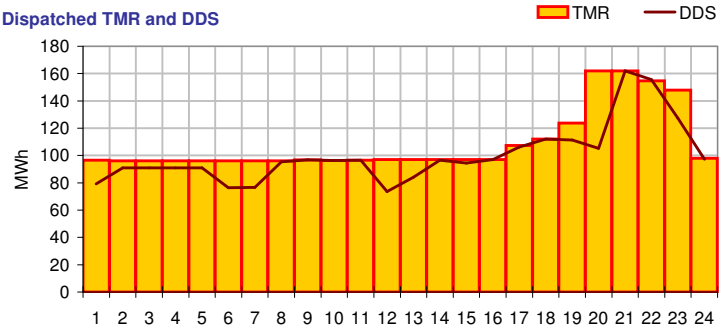

BC Intertie

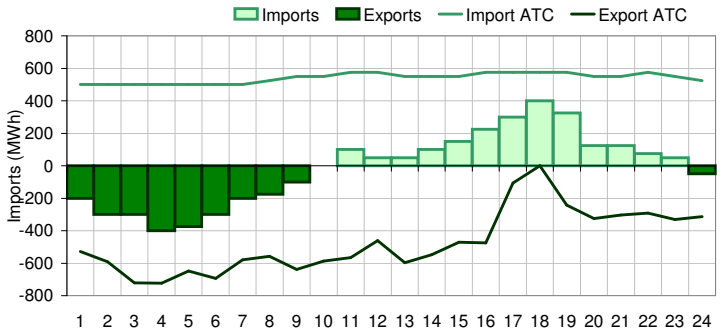

SK Intertie

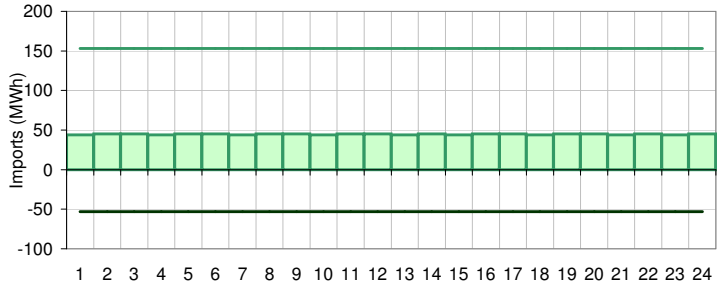

Pool Price ($/MWh)	Today	This day last week	30 day rolling average	Year to date
average	$ 42.70	$ 41.22	$ 48.84	$ 40.71
on peak	$ 50.83	$ 45.15	$ 57.34	$ 44.49
off peak	$ 26.42	$ 33.36	$ 32.90	$ 33.15
Gas price				
AECO-C ($/GJ)	$ 5.49	$ 5.36	$ 5.28	$ 5.48
Heat rate (GJ/MWh)	7.77	7.70	9.26	7.43
Demand (MWh)				
average	8367	7944	8709	8380
on peak	8643	8133	9055	8585
off peak	7816	7567	8154	7968
Coal				
average AC/MC (%)	86.2%	87.1%	91.0%	86.6%
maximum AC/MC (%)	89.3%	87.8%		
minimum AC/MC (%)	83.2%	85.8%		
Gas + Other				
average AC/MC (%)	68.9%	67.7%	70.7%	70.1%
maximum AC/MC (%)	71.3%	68.3%		
minimum AC/MC (%)	66.3%	66.2%		
Wind Generation (MWh)				
average	187	61		
minimum	0	10		
maximum	467	98		
Transmission Must Run (MWh)				
average	109	91		
minimum	96	68		
maximum	162	97		
Dispatch Down Service (MWh)				
average	100	80		
minimum	74	16		
maximum	162	92		
Intertie				
Mid-C On-Peak	$ 48.16	$ 51.69	$ 59.72	$ 48.10
Mid-C Off-Peak	$ 44.67	$ 43.86	$ 48.40	$ 44.62
Minn Hub On-Peak	$ 47.38	$ 27.90	$ 44.06	$ 48.51
Minn Hub Off-Peak	$ 33.69	$ 15.53	$ 24.02	$ 30.24
Exchange rate (US:CDN)	1.05280	1.04890		
BC Import % of ATC	16.0%	3.2%	19.9%	14.2%
SK Import % of ATC	29.2%	53.5%	54.4%	30.3%
BC Export % of ATC	21.2%	37.7%	42.5%	14.9%
SK Export % of ATC	0.0%	0.0%	1.5%	0.0%

Summary of Average Pool Price and Gas price

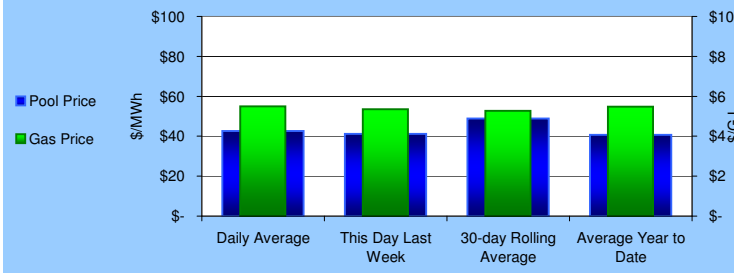

MARKET SURVEILLANCE ADMINISTRATOR

Alberta's Market Surveillance Administrator (MSA) is in place to monitor Alberta's electricity and retail natural gas markets for fairness and balance in the public interest. The Market Surviellance Administrator keeps a close watch on the overall performance of Alberta's electricity and retail natural gas markets ensuring that they continue to operate in a fair, efficient and openly competitive manner.

In our efforts to keep you regularly informed on key market indicators in Alberta's evolving electricity market, we prepare and publish a Daily Snapshot each business day. The Daily Snapshot complements our other regular publications, the weekly Market Monitor and Quarterly Reports.

Any questions regarding the material in this publication should be directed to MSA staff. Our contact information is available on the MSA website: www.albertamsa.ca