MARKET SURVEILLANCE ADMINISTRATOR

Daily Snapshot

Wednesday, January 27, 2010

Pool Price and Demand

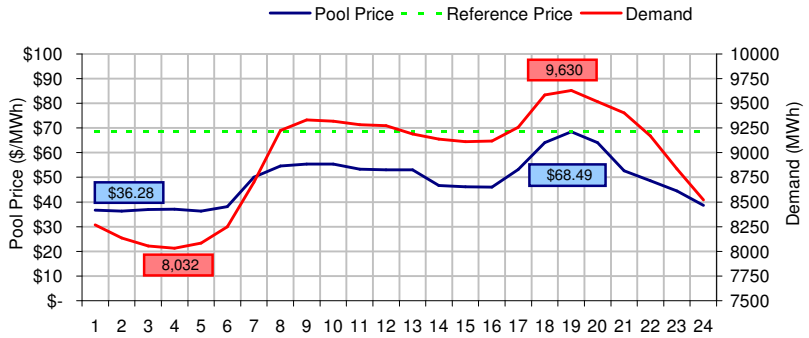

Available Capability

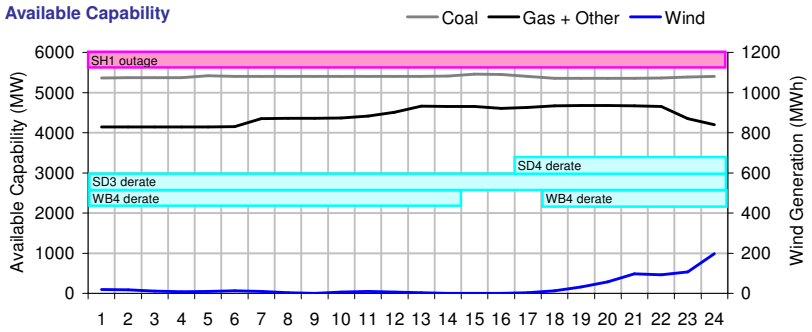

Dispatched TMR and DDS

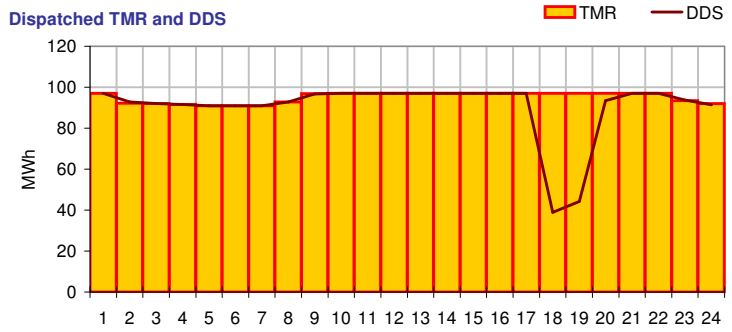

BC Intertie

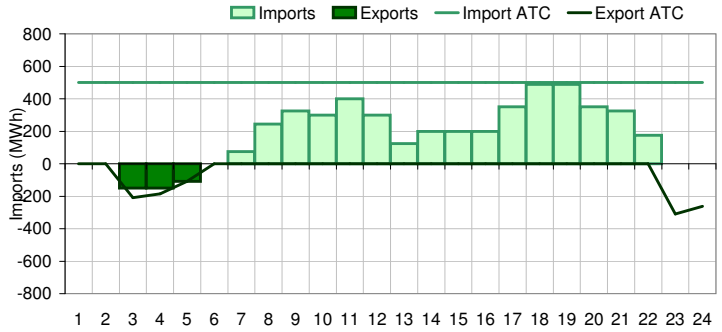

SK Intertie

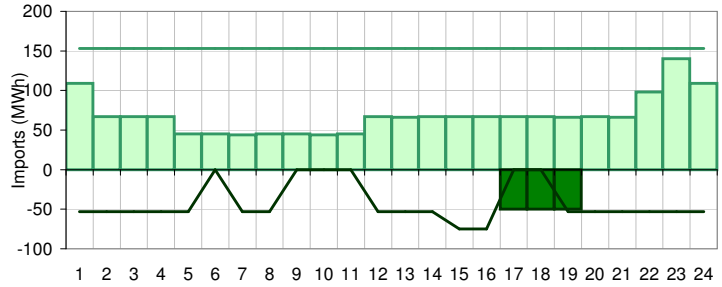

	Today	This day last week	30 day rolling average	Year to date
Pool Price ($/MWh)				
average	$ 48.73	$ 55.38	$ 42.83	$ 42.97
on peak	$ 53.70	$ 60.95	$ 50.40	$ 50.61
off peak	$ 38.79	$ 44.24	$ 31.22	$ 32.04
Gas price				
AECO-C ($/GJ)	$ 5.20	$ 5.22	$ 5.35	$ 5.32
Heat rate (GJ/MWh)	9.37	10.61	8.00	8.07
Demand (MWh)				
average	8935	8561	8547	8532
on peak	9275	8930	8935	8925
off peak	8256	7825	7947	7939
Coal				
average AC/MC (%)	89.1%	83.7%	90.4%	89.8%
maximum AC/MC (%)	90.1%	88.3%		
minimum AC/MC (%)	88.4%	80.7%		
Gas + Other				
average AC/MC (%)	77.6%	71.3%	69.4%	69.5%
maximum AC/MC (%)	81.9%	74.6%		
minimum AC/MC (%)	72.5%	66.4%		
Wind Generation (MWh)				
average	30	59		
minimum	0	13		
maximum	198	151		
Transmission Must Run (MWh)				
average	95	94		
minimum	91	35		
maximum	97	112		
Dispatch Down Service (MWh)				
average	90	78		
minimum	39	0		
maximum	97	112		
Intertie				
Mid-C On-Peak	$ 51.51	$ 53.00	$ 49.57	$ 48.70
Mid-C Off-Peak	$ 44.87	$ 39.56	$ 42.78	$ 42.29
Minn Hub On-Peak	$ 47.46	$ 46.67	$ 46.82	$ 47.33
Minn Hub Off-Peak	$ 27.58	$ 25.72	$ 26.98	$ 27.27
Exchange rate (US:CDN)	1.06061	1.02830		
BC Import % of ATC	37.9%	48.7%	0.0%	0.0%
SK Import % of ATC	44.6%	77.4%	0.0%	0.0%
BC Export % of ATC	38.0%	11.0%	0.0%	0.0%
SK Export % of ATC	15.0%	0.0%	0.0%	0.0%

Summary of Average Pool Price and Gas price

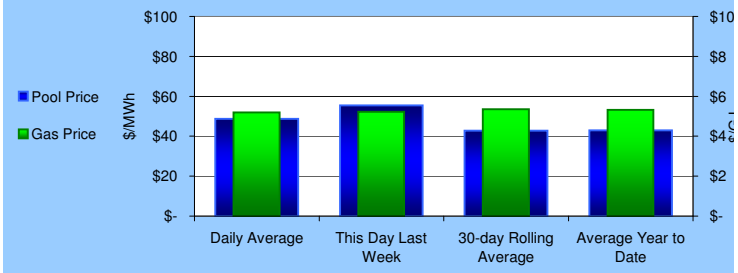

MARKET SURVEILLANCE ADMINISTRATOR

Alberta's Market Surveillance Administrator (MSA) is in place to monitor Alberta's electricity and retail natural gas markets for fairness and balance in the public interest. The Market Surviellance Administrator keeps a close watch on the overall performance of Alberta's electricity and retail natural gas markets ensuring that they continue to operate in a fair, efficient and openly competitive manner.

In our efforts to keep you regularly informed on key market indicators in Alberta's evolving electricity market, we prepare and publish a Daily Snapshot each business day. The Daily Snapshot complements our other regular publications, the weekly Market Monitor and Quarterly Reports.

Any questions regarding the material in this publication should be directed to MSA staff. Our contact information is available on the MSA website: www.albertamsa.ca