MARKET SURVEILLANCE ADMINISTRATOR

Daily Snapshot

Monday, January 25, 2010

Pool Price and Demand

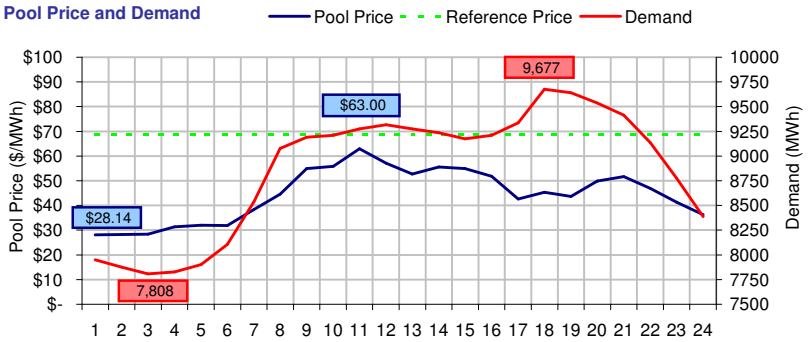

Available Capability

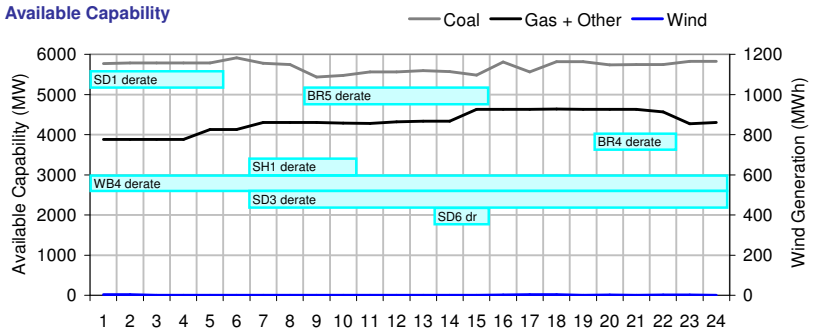

Dispatched TMR and DDS

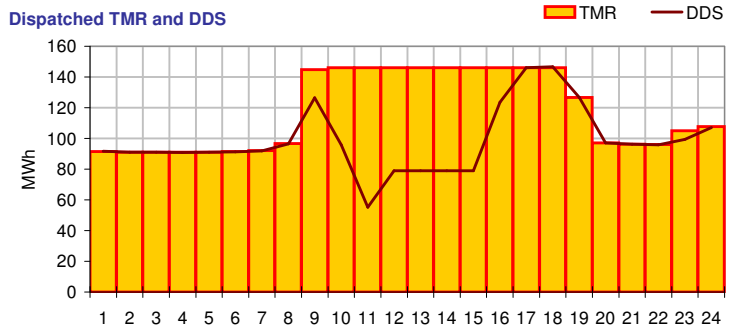

BC Intertie

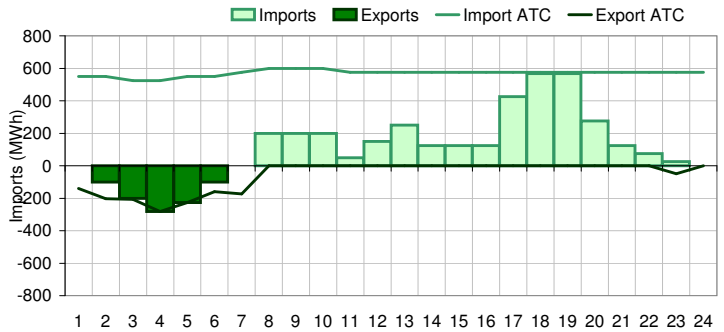

SK Intertie

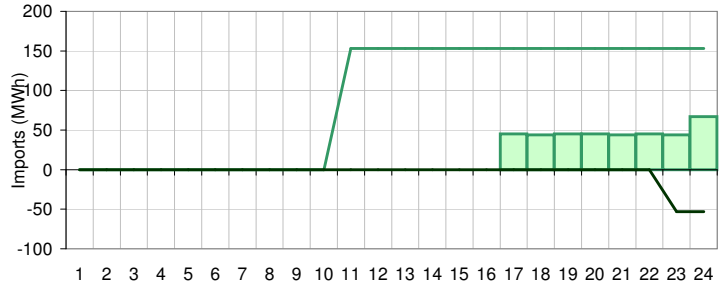

	Today	This day last week	30 day rolling average	Year to date
Pool Price ($/MWh)				
average	$ 44.43	$ 36.78	$ 42.45	$ 42.50
on peak	$ 50.73	$ 46.99	$ 49.76	$ 50.09
off peak	$ 31.84	$ 16.36	$ 31.54	$ 31.85
Gas price				
AECO-C ($/GJ)	$ 5.48	$ 5.09	$ 5.35	$ 5.33
Heat rate (GJ/MWh)	8.11	7.23	7.93	7.98
Demand (MWh)				
average	8869	8578	8503	8503
on peak	9280	8965	8903	8894
off peak	8049	7804	7926	7918
Coal				
average AC/MC (%)	94.2%	93.6%	90.2%	89.7%
maximum AC/MC (%)	97.7%	96.6%		
minimum AC/MC (%)	89.7%	90.2%		
Gas + Other				
average AC/MC (%)	75.7%	68.5%	68.8%	68.9%
maximum AC/MC (%)	81.2%	70.0%		
minimum AC/MC (%)	68.0%	66.3%		
Wind Generation (MWh)				
average	1	213		
minimum	0	155		
maximum	4	323		
Transmission Must Run (MWh)				
average	118	99		
minimum	91	91		
maximum	146	110		
Dispatch Down Service (MWh)				
average	99	99		
minimum	55	90		
maximum	147	110		
Intertie				
Mid-C On-Peak	$ 51.29	$ 48.47	$ 49.46	$ 48.39
Mid-C Off-Peak	$ 44.82	$ 44.60	$ 42.75	$ 42.11
Minn Hub On-Peak	$ 42.81	$ 34.88	$ 45.74	$ 47.41
Minn Hub Off-Peak	$ 21.67	$ 16.91	$ 26.47	$ 27.36
Exchange rate (US:CDN)	1.05702	1.02880		
BC Import % of ATC	25.5%	9.6%	0.0%	0.0%
SK Import % of ATC	17.7%	32.8%	0.0%	0.0%
BC Export % of ATC	63.1%	37.5%	0.0%	0.0%
SK Export % of ATC	0.0%	0.0%	0.0%	0.0%

Summary of Average Pool Price and Gas price

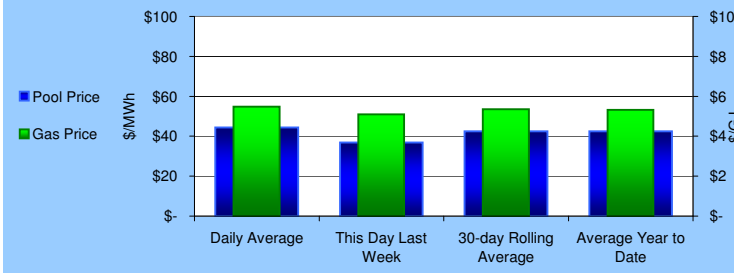

MARKET SURVEILLANCE ADMINISTRATOR

Alberta's Market Surveillance Administrator (MSA) is in place to monitor Alberta's electricity and retail natural gas markets for fairness and balance in the public interest. The Market Surviellance Administrator keeps a close watch on the overall performance of Alberta's electricity and retail natural gas markets ensuring that they continue to operate in a fair, efficient and openly competitive manner.

In our efforts to keep you regularly informed on key market indicators in Alberta's evolving electricity market, we prepare and publish a Daily Snapshot each business day. The Daily Snapshot complements our other regular publications, the weekly Market Monitor and Quarterly Reports.

Any questions regarding the material in this publication should be directed to MSA staff. Our contact information is available on the MSA website: www.albertamsa.ca