MARKET SURVEILLANCE ADMINISTRATOR

Daily Snapshot

Friday, January 01, 2010

Pool Price and Demand

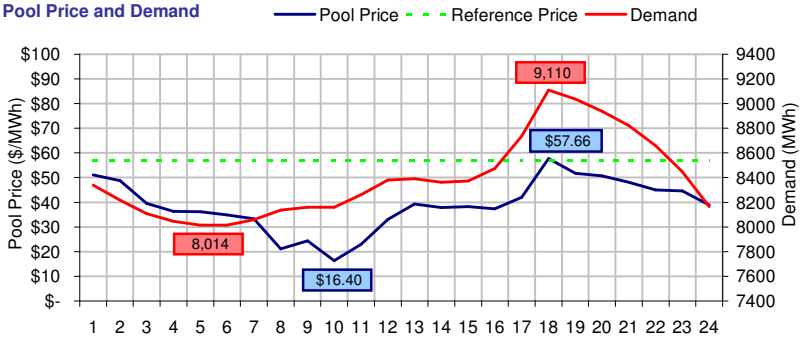

Available Capability

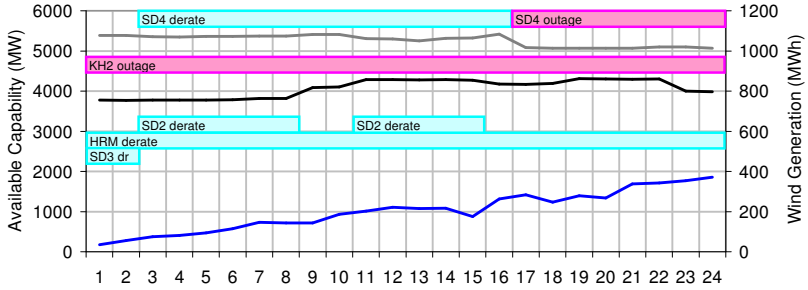

Dispatched TMR and DDS

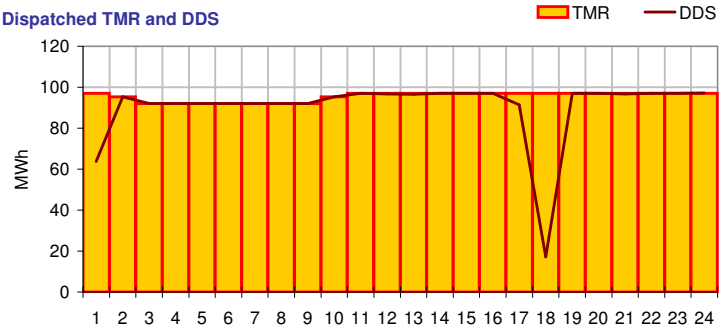

BC Intertie

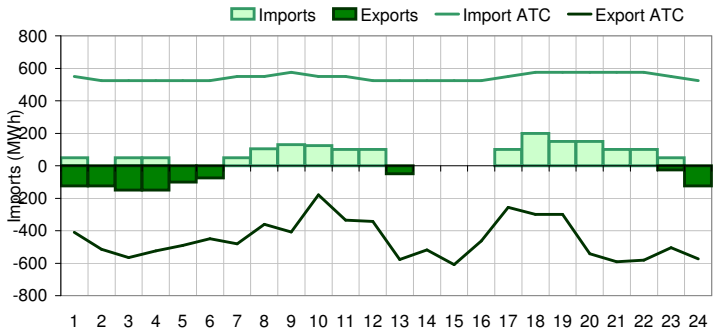

SK Intertie

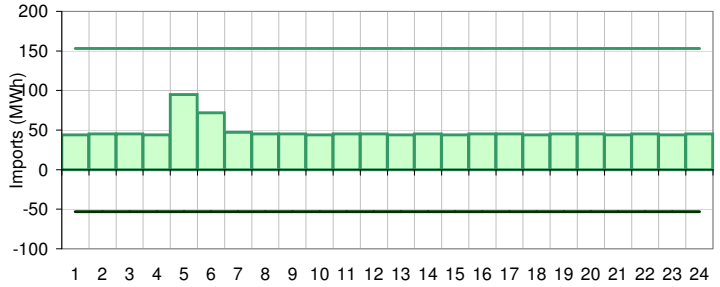

Pool Price ($/MWh)	Today	This day last week	30 day rolling average	Year to date
average	$ 38.73	$ 31.38	$ 49.05	$ 38.73
on peak	$ 38.15	$ 37.29	$ 60.89	$ 38.15
off peak	$ 39.87	$ 19.55	$ 33.29	$ 39.87
Gas price				
AECO-C ($/GJ)	$ 5.47	$ 5.37	$ 5.24	$ 5.47
Heat rate (GJ/MWh)	7.08	5.84	9.36	7.08
Demand (MWh)				
average	8392	8104	8717	8392
on peak	8528	8279	9068	8528
off peak	8120	7754	8158	8120
Coal				
average AC/MC (%)	86.9%	92.8%	90.7%	86.9%
maximum AC/MC (%)	89.5%	94.7%		
minimum AC/MC (%)	83.7%	85.8%		
Gas + Other				
average AC/MC (%)	71.2%	67.9%	70.9%	71.2%
maximum AC/MC (%)	75.5%	68.9%		
minimum AC/MC (%)	66.0%	65.9%		
Wind Generation (MWh)				
average	202	70		
minimum	35	5		
maximum	371	241		
Transmission Must Run (MWh)				
average	95	93		
minimum	92	91		
maximum	97	97		
Dispatch Down Service (MWh)				
average	90	93		
minimum	17	91		
maximum	97	97		
Intertie				
Mid-C On-Peak	$ 48.05	$ 51.58	$ 59.60	$ 48.05
Mid-C Off-Peak	$ 44.57	$ 43.76	$ 48.19	$ 44.57
Minn Hub On-Peak	$ 49.64	$ 36.24	$ 43.41	$ 49.64
Minn Hub Off-Peak	$ 26.79	$ 21.27	$ 23.63	$ 26.79
Exchange rate (US:CDN)	1.05050	1.04820		
BC Import % of ATC	12.3%	1.2%	21.5%	12.3%
SK Import % of ATC	31.3%	48.6%	55.1%	31.3%
BC Export % of ATC	8.5%	72.4%	42.6%	8.5%
SK Export % of ATC	0.0%	0.0%	1.5%	0.0%

Summary of Average Pool Price and Gas price

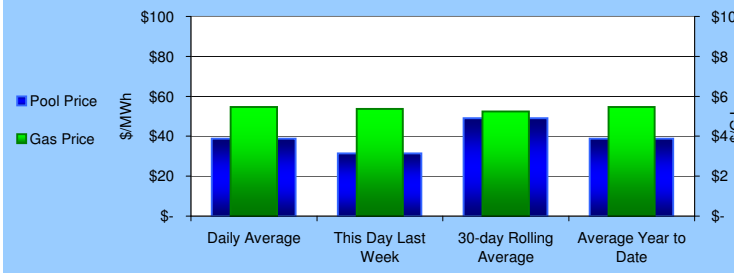

MARKET SURVEILLANCE ADMINISTRATOR

Alberta's Market Surveillance Administrator (MSA) is in place to monitor Alberta's electricity and retail natural gas markets for fairness and balance in the public interest. The Market Surviellance Administrator keeps a close watch on the overall performance of Alberta's electricity and retail natural gas markets ensuring that they continue to operate in a fair, efficient and openly competitive manner.

In our efforts to keep you regularly informed on key market indicators in Alberta's evolving electricity market, we prepare and publish a Daily Snapshot each business day. The Daily Snapshot complements our other regular publications, the weekly Market Monitor and Quarterly Reports.

Any questions regarding the material in this publication should be directed to MSA staff. Our contact information is available on the MSA website: www.albertamsa.ca