MARKET SURVEILLANCE ADMINISTRATOR

Daily Snapshot

Tuesday, April 06, 2010

Pool Price and Demand

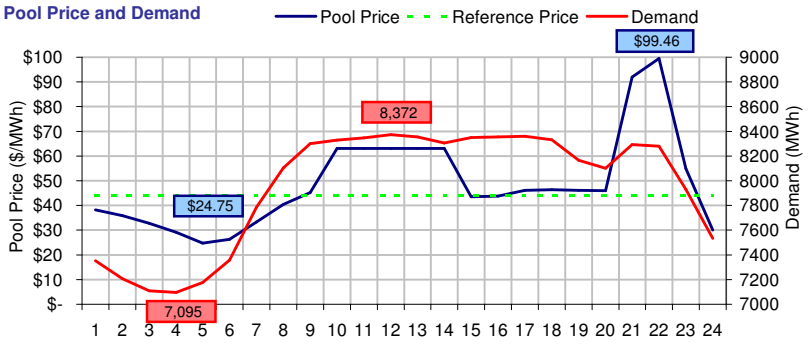

Available Capability

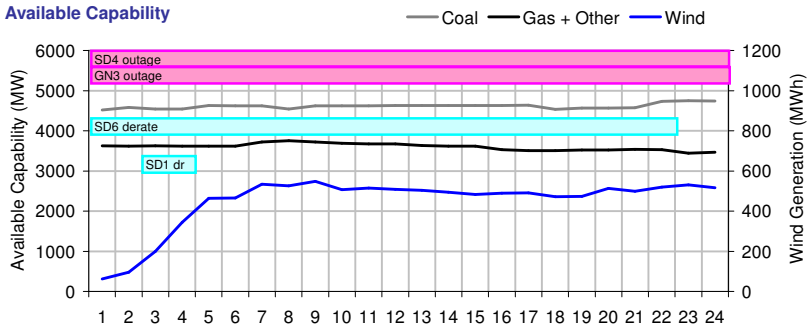

Dispatched TMR and DDS

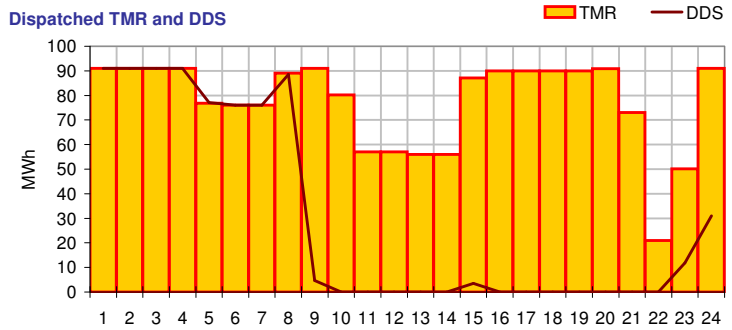

BC Intertie

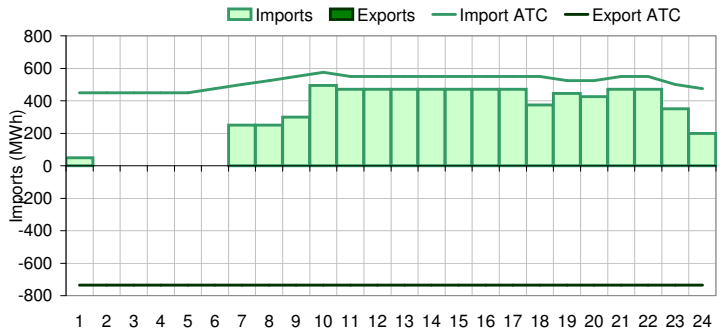

SK Intertie

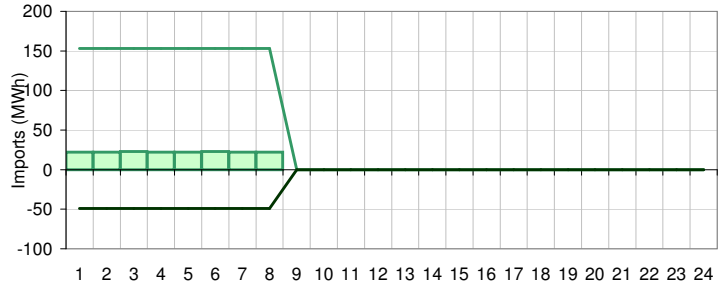

	Today	This day last week	30 day rolling average	Year to date
Pool Price ($/MWh)				
average	$ 48.72	$ 21.96	$ 37.19	$ 41.05
on peak	$ 57.43	$ 25.09	$ 45.97	$ 48.19
off peak	$ 31.28	$ 15.71	$ 24.62	$ 30.69
Gas price				
AECO-C ($/GJ)	$ 3.69	$ 3.40	$ 3.69	$ 4.62
Heat rate (GJ/MWh)	13.20	6.47	10.09	8.89
Demand (MWh)				
average	7954	8065	8079	8372
on peak	8267	8394	8429	8732
off peak	7327	7407	7560	7832
Coal				
average AC/MC (%)	79.8%	94.8%	88.5%	88.7%
maximum AC/MC (%)	82.1%	97.0%		
minimum AC/MC (%)	78.1%	93.0%		
Gas + Other				
average AC/MC (%)	63.6%	63.4%	66.2%	69.1%
maximum AC/MC (%)	66.2%	65.0%		
minimum AC/MC (%)	60.9%	61.5%		
Wind Generation (MWh)				
average	448	440		
minimum	62	241		
maximum	548	592		
Transmission Must Run (MWh)				
average	77	94		
minimum	21	91		
maximum	91	96		
Dispatch Down Service (MWh)				
average	31	94		
minimum	0	90		
maximum	91	96		
Intertie				
Mid-C On-Peak	$ 37.68	$ 38.21	$ 40.91	$ 45.26
Mid-C Off-Peak	$ 29.88	$ 29.98	$ 33.98	$ 39.40
Minn Hub On-Peak	$ 30.14	$ 29.89	$ 27.72	$ 39.96
Minn Hub Off-Peak	$ 14.07	$ 17.83	$ 16.28	$ 23.69
Exchange rate (US:CDN)	1.00475	1.02137		
BC Import % of ATC	59.4%	0.0%	14.9%	22.1%
SK Import % of ATC	14.5%	13.0%	12.1%	23.9%
BC Export % of ATC	0.0%	74.0%	38.9%	30.3%
SK Export % of ATC	0.0%	55.4%	11.5%	12.3%

Summary of Average Pool Price and Gas price

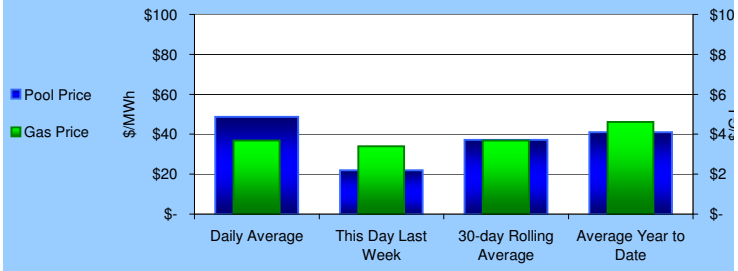

MARKET SURVEILLANCE ADMINISTRATOR

Alberta's Market Surveillance Administrator (MSA) is in place to monitor Alberta's electricity and retail natural gas markets for fairness and balance in the public interest. The Market Surviellance Administrator keeps a close watch on the overall performance of Alberta's electricity and retail natural gas markets ensuring that they continue to operate in a fair, efficient and openly competitive manner.

In our efforts to keep you regularly informed on key market indicators in Alberta's evolving electricity market, we prepare and publish a Daily Snapshot each business day. The Daily Snapshot complements our other regular publications, the weekly Market Monitor and Quarterly Reports.

Any questions regarding the material in this publication should be directed to MSA staff. Our contact information is available on the MSA website: www.albertamsa.ca